

HEADS IN, HEARTS IN

How Many Syllables?

Instructions for Set-Up




Supplies

- ☐ Guide for Families" handout
- ☐ Clear plastic standup display (optional)
- ☐ "Syllable" handout
- **□** Scissors
- ☐ Display table
- □ 30–50 clothespins with springs (not one-piece wooden clothespins)
- ■2 bowls (optional)

Activity Preparation

- ▶ Purchase or locate items on supply list.
- Print one copy of the "Guide for Families" handout. Laminate or place in a clear plastic standup display to allow participants to see it more readily.
- ▶ Print "Syllable" handout on durable paper or laminate. Cut apart the pictures.
- ▶ Set up the display table. Scatter the clothespins and cards on the table or place in bowls.





Guide for Families

Learning Objectives

What you need to know:

Words are made up of **syllables**. A syllable is a unit of sound. When you say a word aloud, the sound you make before each break is a syllable.

- "Cup" has one syllable.
- "Pencil" has two syllables.
- "Telephone" has three syllables.


What you will do and learn:

In this activity, you will discover how to count the syllables of the words that describe each picture.

Instructions


- 1. Choose a picture card.
- **2.** Look at the picture. Say the name of the picture aloud.
- **3.** Try to decide the number of syllables in the word. To help you decide, you can:
 - Clap your hands or tap the table to discover how many syllables are in that word.
 - Place your hand under your chin. Say the word.
 Count the number of times your jaw drops.
- **4.** Once you think you know the correct number of syllables in the word, place the clothespin on the correct number of syllables.

Syllable Handout




Illustrations \circledcirc iStock.com/flowerstock, bluering media, benyb, macrovector

Syllable Handout, continued




Illustrations © iStock.com/ihba, monkik, artisticco; johnpaulramirez

Syllable Handout, continued




Illustrations © iStock.com/mariaflaya, aekikuis

Syllable Handout, continued




Illustrations @ iStock.com/vladwel, monkik, macrovector, artisticco

Syllable Handout, continued




Illustrations @ iStock.com/aekikuis, artisticco, flowerstock, mariaflaya

Syllable Handout, continued




Illustrations @ iStock.com/aekikuis, olegtoka, macrovector, johnpaulramirez

Syllable Handout, continued




Illustrations @ iStock.com/ macrovector, aekikuis, blueringmedia

Syllable Handout, continued



Illustrations © iStock.com/vladwel, mariaflaya, aekikuis, flowerstock

Syllable Handout, continued



Illustrations © iStock.com/andegro4ka, JuliarStudio, Color_life, adekvat